

Barker Products

1310 Miller Road, Greenville, SC 29607



BPHBP-15 Lift

CAN NOT BE HIT BY THE PACKER BLADE

- Dependable Smooth Acting Helical Rotary Actuator
- Splined Shafts To Eliminate Arm Movement And Wear
- · All Bearings Are Teflon Coated
- . No Grease Points
- Kickout Feature To Prevent Ground Damage
- . EZ Bolt On Kit
- Meets ANSI Z245 Type B Specs Lifts All Standard American 2 Bar Carts
- Double Wide Mounting Plate Available. Increases Hopper Height To Decrease Packing Cycles
- · 40 to 42 Inch Mounting Height
- . 19 to 21 Inch Ground Clearance
- Use on Rear Loaders With Lower Kick Bar Dumping Commercial Containers



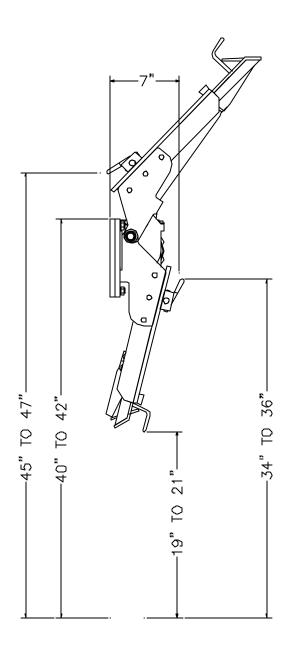


BARKER PRODUCTS

1310 Miller Road, Greenville, SC 29607 Phone:800-349-3149



BPHBP-15 Envelope Dimensions





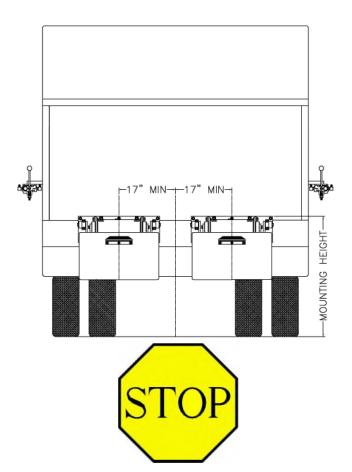
BP LIFTS

By Barker Products
1310 Miller Road, Greenville, SC 29607
Phone:800-349-3149—Fax:707-371-4886
WWW.BPLIFTS.NET



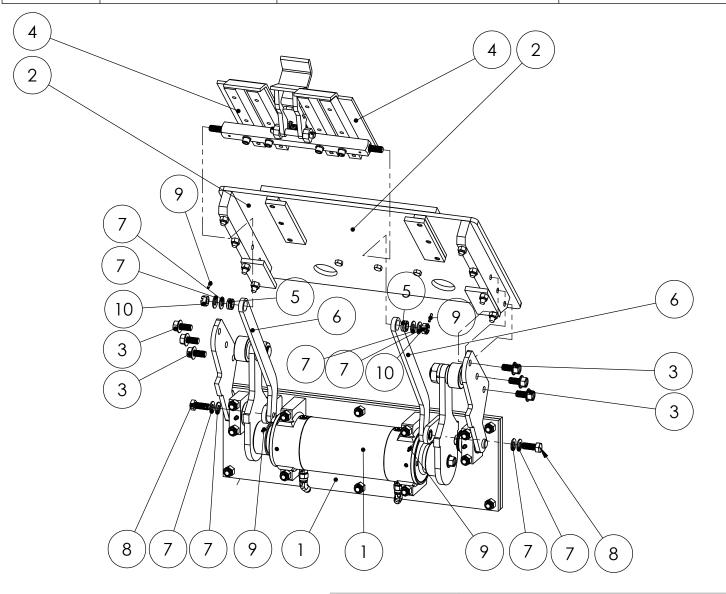
Lift Unit Installation

- 1. Truck must be empty, clean and parked on a level surface before installation is started.
- 2. Remove all bumpers and running boards that will interfere with the location of the lift units. Relocate lower mounted tail lights as needed.
- 3. Measure and mark the centerline of the truck hopper. The centerline of the unit or units should be a minimum of 17" from the hopper centerline.
- 4. Hand valves should be mounted on the side of the hopper at the most convenient height for the operator and clear of the packer controls.
- 5. The top of the unit mounting plate should be tack welded in place at the height recommended on the envelope dimension sheet of the unit. CAUTION: SEE NOTE BELOW PICTURE
- 6. All dimensions should be approved by the customer before final welding.
- 7. If the mounting plate extends more than 2" above the hopper, a brace should be added.



Mounting heights and locations are recommendations only. It is the responsibility of the installer to insure that the customer is satisfied with the height. Barker Products recommends that after the units are tacked in place, try the units with the can or cans the customer uses. The customer should approve your mount before final welding.

| ITEM NO. | PART NUMBER | DESCRIPTION | EXPLODED/QTY. |
|----------|-------------|-------------------------------|---------------|
| 1 | BWA06905 | MAINFRAME SUB ASSY | 1 |
| 2 | BWA06935 | LIFT PLATE SUB ASSY | 1 |
| 3 | XAE081308 | 1/2-13 X 1 FLANGED HHCS | 6 |
| 4 | BWA09990 | SLIDE SUB ASSY | 1 |
| 5 | BW99308 | 1/2" SPHERICAL BEARING | 4 |
| 6 | BW06990 | SLIDE LINK | 2 |
| 7 | BW02100 | 1/2" BELLEVILLE SPRING WASHER | 8 |
| 8 | BW02140 | 1/2-13 X 1 1/4 LOCK BOLT | 2 |
| 9 | BW02125 | 5/32 X 3/4 SPRING PIN | 4 |
| 10 | XDE081300 | 1/2-13 SLOTTED NUT | 2 |





DATE: 10/23/2017
MATERIAL: NOTED

DRAWING

UNLESS OTHERWISE SPECIFIED:
DIMENSIONS ARE IN INCHES
TOLERANCES:
FRACTIONAL±1/32
ANGULAR: MACH±1° BEND ±1°
TWO PLACE DECIMAL ±0.010
THREE PLACE DECIMAL ±0.005

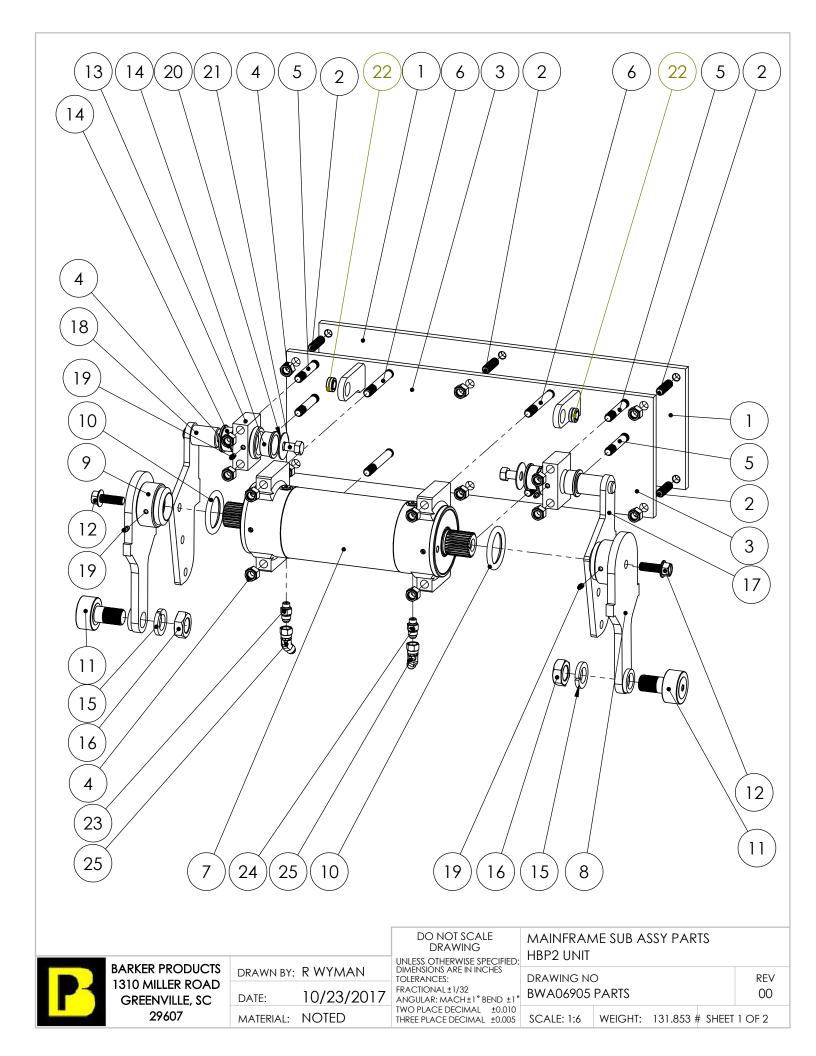
DO NOT SCALE

HB2-1541 LIFT

DRAWING NO REV
BU06905 00

SCALE: 1:8

WEIGHT: 212.444 # SHEET 1 OF 1



| ITEM NO. | PART NUMBER | DESCRIPTION | EXPLODED/QTY. |
|----------|-------------|-------------------------------|---------------|
| 1 | BW07030 | MOUNT PLATE H | 1 |
| 2 | BW07140 | PLATE STUD | 6 |
| 3 | BW06905 | MAINFRAME HBP2 | 1 |
| 4 | XDC082000 | 1/2-20 NYLOK NUT | 14 |
| 5 | BW06925 | BEARING MOUNT STUD | 4 |
| 6 | BW07125 | ACTUATOR MOUNT STUD | 4 |
| 7 | BW07000 | 15K ACTUATOR | 1 |
| 8 | BW06975 | RIGHT LIFT ARM | 1 |
| 9 | BW06970 | LEFT LIFT ARM | 1 |
| 10 | BW07001 | O-RING GREASE SEAL | 2 |
| 11 | BW99030 | 1 7/8 CAM FOLLOWER | 2 |
| 12 | XAE081312 | 1/2-13 X 1 1/2 FLANGED HHCS | 2 |
| 13 | BW06915 | BEARING MOUNT HBP2 | 2 |
| 14 | BW00934 | CAST FLANGE BUSHING | 4 |
| 15 | XEB161000 | 1" LOCKWASHER | 2 |
| 16 | XDB161400 | 1"-14 HEX JAM NUT | 2 |
| 17 | BW06890 | RIGHT LP PIVOT HBP2 | 1 |
| 18 | BW06880 | LEFT LP PIVOT HBP2 | 1 |
| 19 | BW01110 | GREASE FITTING - 1/4-28 SHORT | 4 |
| 20 | BW07115 | BEARING CAP WASHER | 2 |
| 21 | XAA081306 | 1/2-13 X 3/4 HHCS | 2 |
| 22 | BW99308 | 1/2" SPHERICAL BEARING | 2 |
| 23 | BV00053 | 093 X 6T4S ORIFICE FITTING | 1 |
| 24 | BR03825 | 6400-06-04 M TUBE X M ORING | 1 |
| 25 | BR04842 | 6502-06-06 MJ-FJS 45 DEG | 2 |

10/23/2017 DATE: MATERIAL: NOTED

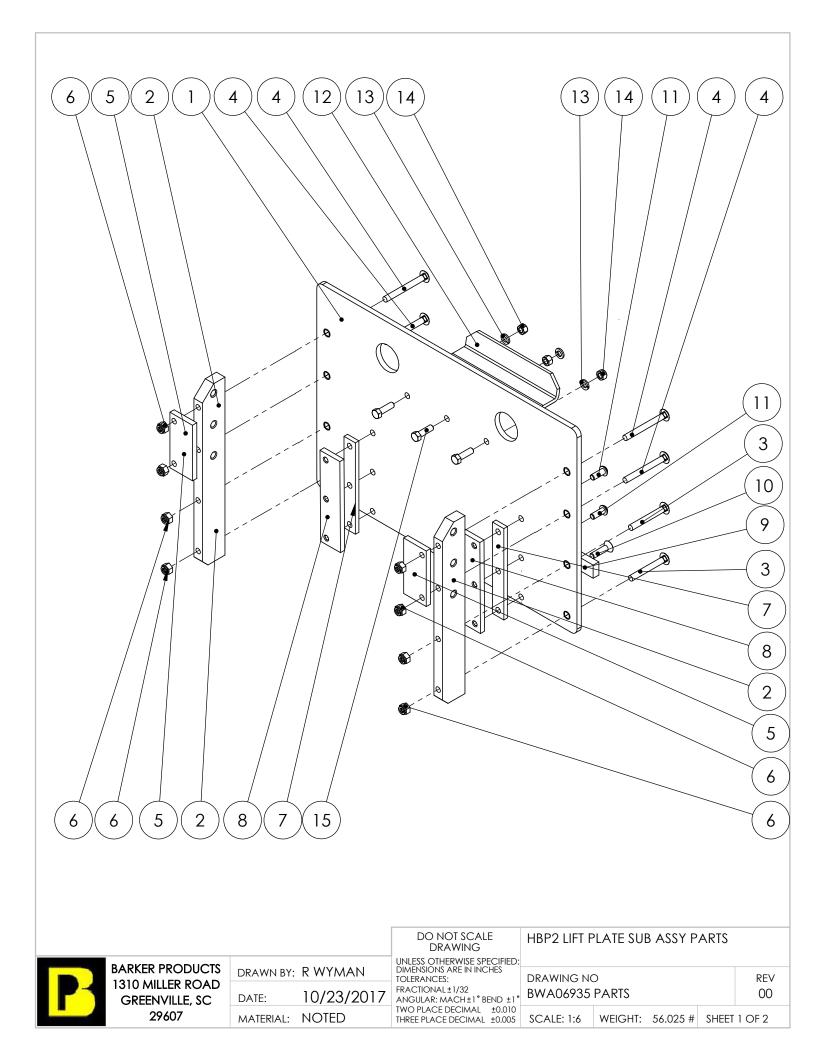
DO NOT SCALE DRAWING UNLESS OTHERWISE SPECIFIED: DIMENSIONS ARE IN INCHES TOIL FRANCES. TOLERANCES: FRACTIONAL±1/32
ANGULAR: MACH±1° BEND ±1°
TWO PLACE DECIMAL ±0.010
THREE PLACE DECIMAL ±0.005

SCALE: 1:1 WEIGH

MAINFRAME SUB ASSY PARTS DRAWING NO

REV 00

WEIGHT: 131.853 # SHEET 2 OF 2



| ITEM NO. | PART NUMBER | DESCRIPTION | EXPLODED/QTY. |
|----------|-------------|------------------------------|---------------|
| 1 | BW06930 | LIFT PLATE HBP | 1 |
| 2 | BW06940 | LP MOUNT HBP | 2 |
| 3 | XAH061620 | 3/8-16 X 3 CARRIAGE BOLT | 4 |
| 4 | XAH061624 | 3/8-16 X 3 1/2 CARRIAGE BOLT | 4 |
| 5 | BW06950 | TRACK CAP HBP | 2 |
| 6 | XDC061600 | 3/8-16 NYLOK NUT | 8 |
| 7 | BW07330 | SLIDE SPACER | 2 |
| 8 | BW07320 | SLIDE CAP | 2 |
| 9 | BW10170 | CAN SUPPORT | 1 |
| 10 | XAD061612 | 3/8-16 X 1 1/2 FHSHCS | 2 |
| 11 | XAC061608 | 3/8-16 X 1 BHCS | 4 |
| 12 | BW00800 | SADDLE | 1 |
| 13 | XEB061000 | 3/8 LOCKWASHER | 3 |
| 14 | XDA061600 | 3/8-16 HEX NUT | 3 |
| 15 | XAA061610 | 3/8-16 X 1 1/4 HHCS | 3 |

| GREENVILLE, SC 29607 | D | BARKER PRODUCTS 1310 MILLER ROAD |
|-------------------------|---|-------------------------------------|
| | | GREENVILLE, SC 29607 |

10/23/2017 DATE: MATERIAL: NOTED

DO NOT SCALE DRAWING UNLESS OTHERWISE SPECIFIED: DIMENSIONS ARE IN INCHES TOLERANCES: FRACTIONAL±1/32
ANGULAR: MACH±1° BEND ±1°
TWO PLACE DECIMAL ±0.010
THREE PLACE DECIMAL ±0.005

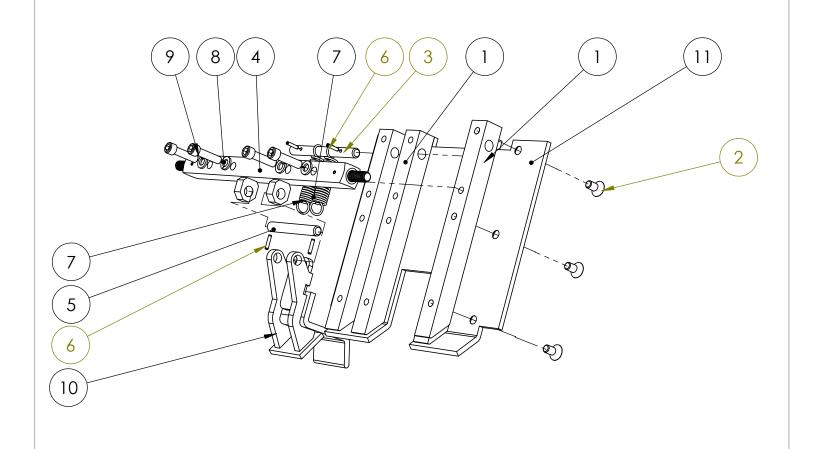
SCALE: 1:1 WEIGH

HBP2 LIFT PLATE SUB ASSY PARTS

DRAWING NO REV 00

WEIGHT: 56.025 # SHEET 2 OF 2

| ITEM NO. | PART NUMBER | DESCRIPTION | EXPLODE VIEW/QTY. |
|----------|-------------|-----------------------|----------------------|
| 1 | BW10240 | | 4 |
| 2 | XAD061606 | 3/8-16 X 3/4 FHSCS | 12 |
| 3 | BW10110 | SPRING SHAFT | 1 |
| 3 | BW10060 | SLIDE DRIVE | 1 |
| 5 | BW10100 | hook shaft | 1 |
| 6 | BW02125 | 5/32 X 3/4 SPRING PIN | 4 |
| 7 | BW10120 | hook spring | 2 |
| 8 | XEB061000 | 3/8 LOCKWASHER | 4 |
| 9 | XAB061612 | 3/8-16 X 1 1/2 SHCS | 4 |
| 10 | BW10680 | HOOK | 1 |
| 11 | BW10230 | SLIDE PLATE | 1 |



| BARKER PRODUCTS 1310 MILLER ROAD GREENVILLE, SC 29607 |
|---|
|---|

DATE: 10/17/2017
MATERIAL: NOTED

DRAWING
UNLESS OTHERWISE SPECIFIED:
DIMENSIONS ARE IN INCHES
TOLERANCES:
FRACTIONAL±1/32
ANGULAR: MACH±1° BEND ±1°
TWO PLACE DECIMAL ±0.010
THREE PLACE DECIMAL ±0.005

SCALE: 1:4

DO NOT SCALE

| SLIDE PARTS 15K UNITS | |
|--------------------------|--|
| DRAWING NO | |
| R\M A \(\)QQQ\(\) | |

WEIGHT: 19.600 # SHEET 1 OF 1

REV

00