

## **BP Lifts**

By Barker Products 1310 Miller Road, Greenville, SC 29607





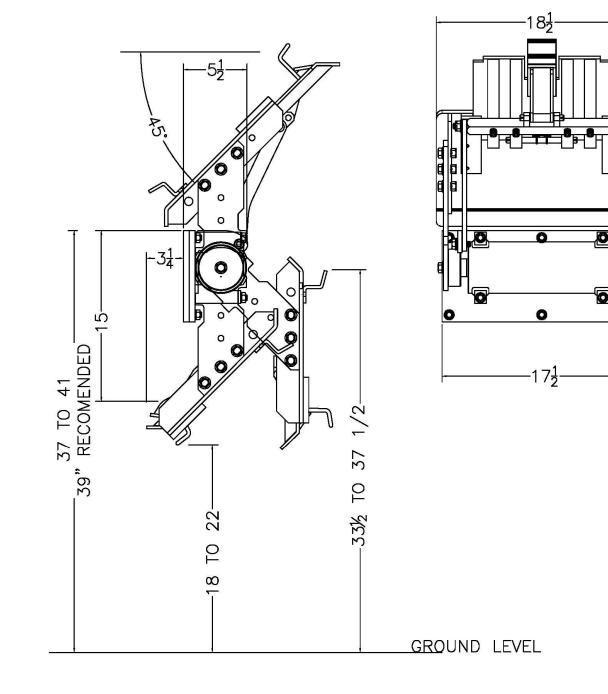
- 4 Models Available
- Dependable Smooth Acting 15K Helical Rotary Actuator
- Splined Shafts To Eliminate Arm Movement And Wear
- 45 Degree Dump Angle
- EZ Bolt On Kit Standard
- Meets ANSI Z245 Type B Specs
   Lifts All Standard American 2 Bar Carts
- Liftplate Arc Motion Makes Cart Attachment Fast And Easy On Unlevel Highway
  Conditions
- Double Wide Mounting Plate Available. Increases Hopper Height To Decrease Packing Cycles
- 37 to 47 Inch Mounting Heights
- 18 1/2 to 22 1/2 Inch Ground Clearance
- Use on Rear Loaders
- All Components Manufactured and Assembled In The US





0

## HB15N-4539 Envelope Dimensions





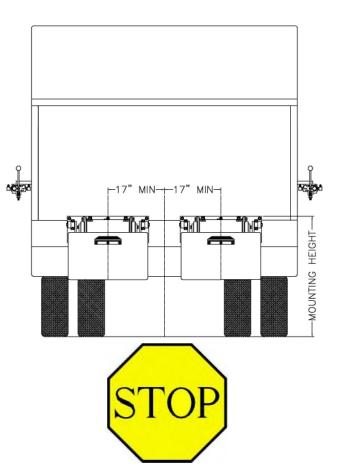
**BP** LIFTS

By Barker Products 1310 Miller Road, Greenville, SC 29607 Phone:800-349-3149-Fax:707-371-4886 WWW.BPLIFTS.NET

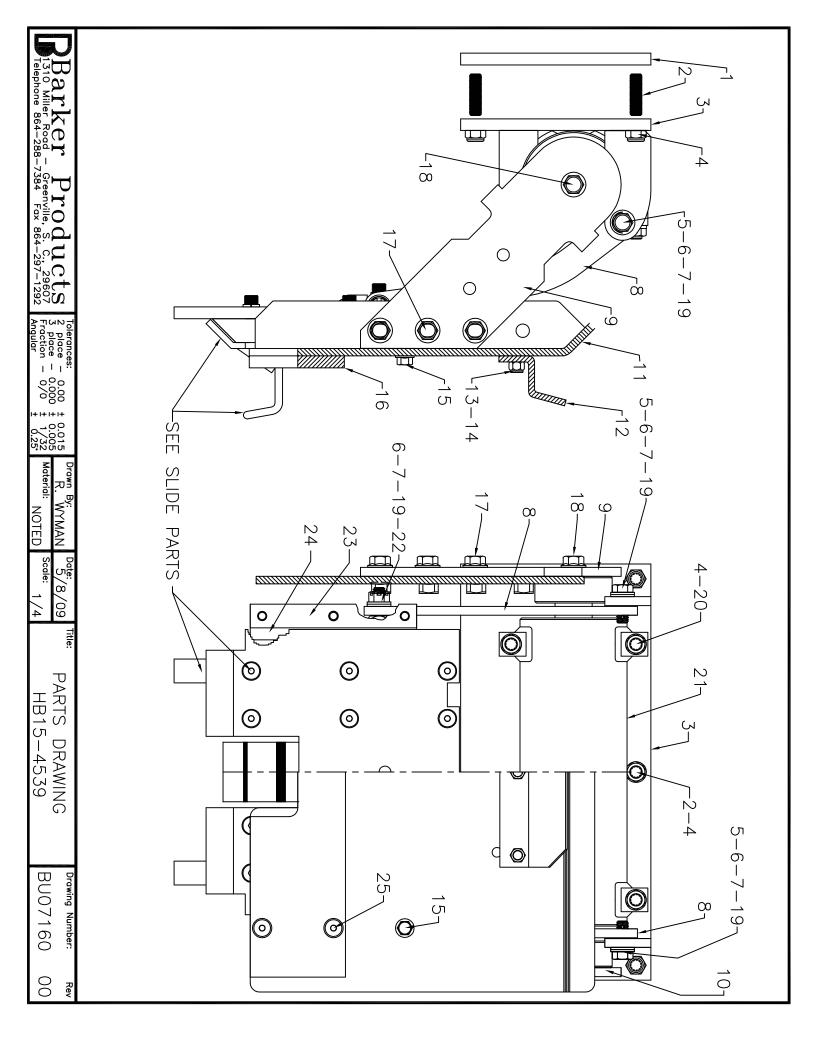


# Lift Unit Installation

- 1. Truck must be empty, clean and parked on a level surface before installation is started.
- 2. Remove all bumpers and running boards that will interfere with the location of the lift units. Relocate lower mounted tail lights as needed.
- 3. Measure and mark the centerline of the truck hopper. The centerline of the unit or units should be a minimum of 17" from the hopper centerline.
- 4. Hand valves should be mounted on the side of the hopper at the most convenient height for the operator and clear of the packer controls.
- 5. The top of the unit mounting plate should be tack welded in place at the height recommended on the envelope dimension sheet of the unit. CAUTION: SEE NOTE BELOW PICTURE
- 6. All dimensions should be approved by the customer before final welding.
- 7. If the mounting plate extends more than 2" above the hopper, a brace should be added.



Mounting heights and locations are recommendations only. It is the responsibility of the installer to insure that the customer is satisfied with the height. Barker Products recommends that after the units are tacked in place, try the units with the can or cans the customer uses. The customer should approve your mount before final welding.



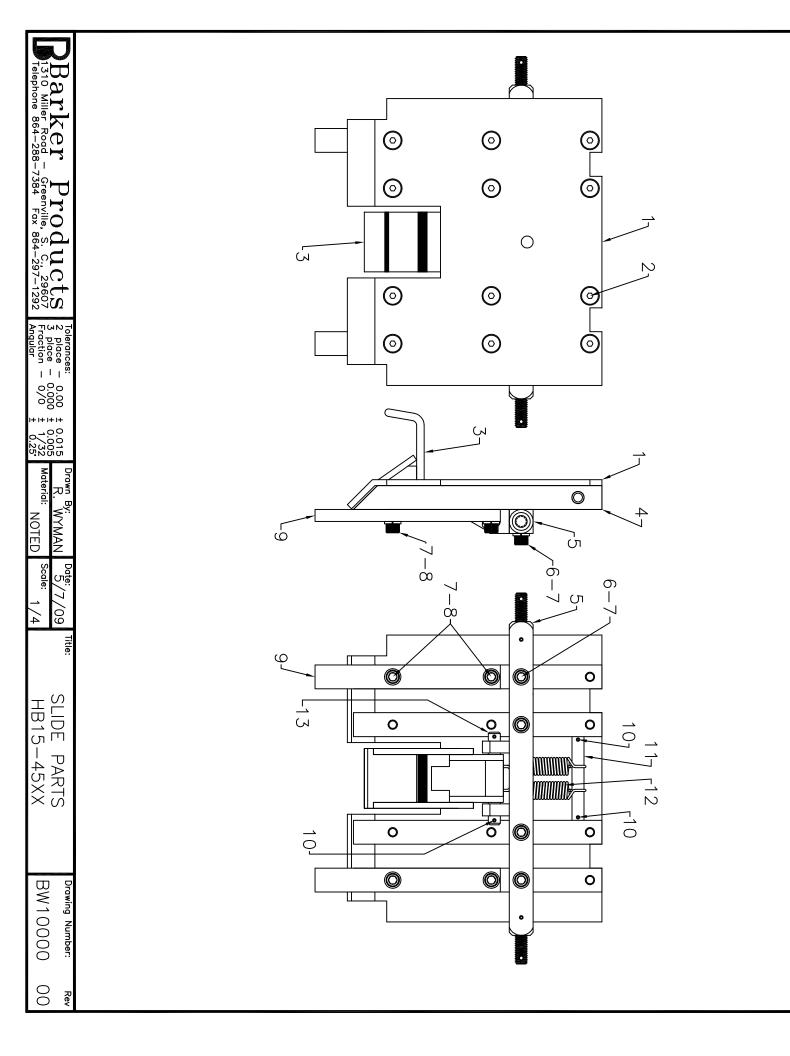
### **Barker Products**



BU07160

**BPHB15-4539 LIFT** 

### Description Item # Quan Part Number 1 1 BW17525 Mount Plate N PLATE STUD 2 5 BW07140 3 1 BW10620 Mainframe 4 XDC082000 1/2-20 NYLOCK NUT ZINC 9 BW02140 5 2 1/2-13 X 1 1/4 LOCK BOLT 5/32 X 3/4 SPRING PIN 6 4 BW02125 7 4 1/2" SPHERICAL BEARING BW07350 BW10665 8 2 Slide Link 9 BW10640 Left Lift Arm 1 10 1 BW10650 Right Lift Arm Lift Plate 11 1 BW10630 SADDLE 12 1 BW00800 3/8-16 X 1 1/4 HHCS GR-5 ZINC 13 3 XAA061610 3 XDC061600 3/8-16 NYLOCK NUT ZINC 14 15 XAE061608 3/8-16 X 1 SHOULDER BOLT-SOC. 2 BW10670 16 1 Can Support XAE081308 1/2-13 X 1 Serrated Flange Hex Bolt 17 6 1/2-13 X 1 1/2 Serrated Flange Hex Bolt 18 2 XAE081312 19 8 BW02100 1/2" BELLEVILLE SPRING WASHER ACTUATOR MOUNT STUD 20 4 BW07120 **15K HELICAL ACTUATOR** 21 1 BW07000 22 2 XDE081300 1/2-13 SLOTTED NUT BW07<u>330</u> 23 2 SLIDE SPACER SLIDE CAP 24 2 BW07320 XAD061612 3/8-16 X 1 1/2 FSHCS GR-8 25 4



### BW10000

Slide Assembly

### **Barker Products**

Item # Quan Part Number

Description

·		-	
1	1	BW10230	SLIDE PLATE HB2 UNIT
2	12	XAD061606	3/8-16 X 3/4 FHSCS
3	1	BW10680	Hook
4	4	BW10240	SLIDE SUPPORT-HB2 UNITS
5	1	BW10060	SLIDE DRIVE - HB UNITS
6	4	XAB061616	3/8-16 X 2 SHCS GR-8
7	8	XEB061000	3/8 LOCKWASHER ZINC
8	4	XAB061608	3/8-16 X 1 SHCS GR-8
9	2	BW10690	Slide Extension
10	4	BW02125	5/32 X 3/4 SPRING PIN
11	1	BW10110	SPRING SHAFT
12	2	BW10120	HB HOOK SPRING
13	1	BW10100	HOOK SHAFT - HB UNITS



**Barker Products** 



Lift Unit Specialist

### BPH SERIES LIFT UNIT WARRANTY

Barker Products warranties each new dump unit to be free of defects in material and workmanship under normal use and service for a period of 1 year or 2000 hours of operation, whichever comes first, from the date of delivery.

This warranty excludes any obligations by BARKER PRODUCTS for the cost of down time. BARKER PRODUCTS will not warranty any dump unit which has been subject to misuse, neglect, alteration, or damaged by an accident.

On any work not performed by BARKER PRODUCTS or it's representitive, the customer will be responsible for freight charges on all parts shipped under warranty. Parts will be invoiced at time of shipment. Defective parts must be returned to BARKER PRODUCTS within 30 days. If the part is determined to be defective the customer will be credited for the original invoice.

Customer warranty labor charges must be approved by BARKER PRODUCTS in advance. If not contacted for approval, BARKER PRODUCTS will not be liable for the warranty labor charge.