

BP Lifts



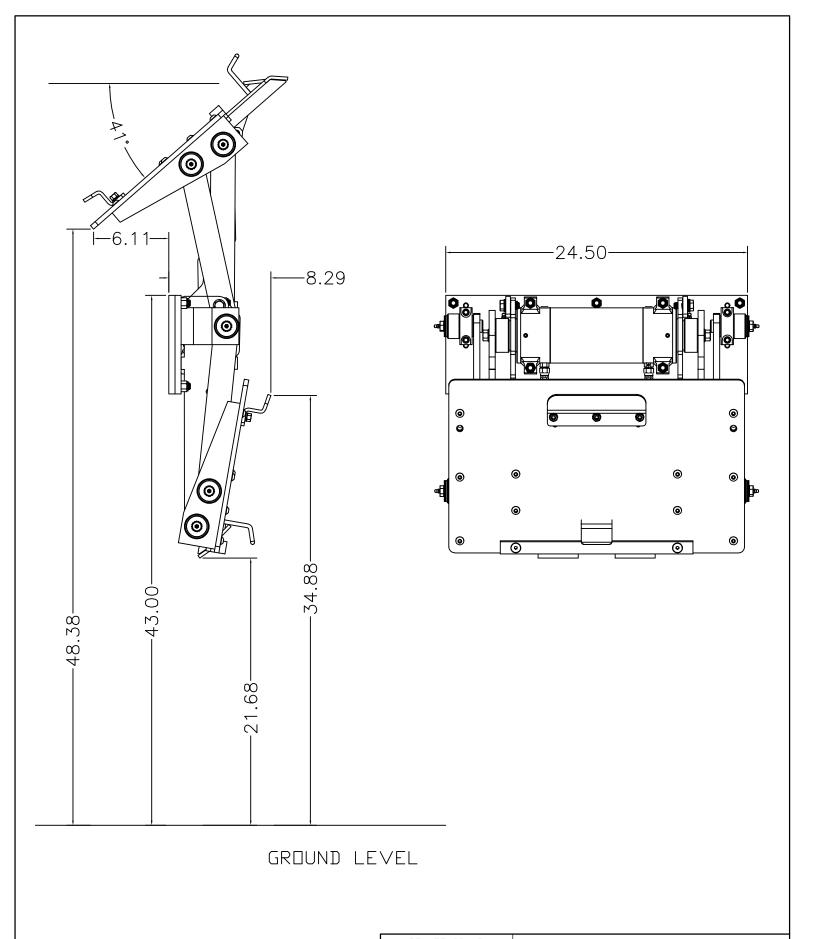
By Barker Products 1310 Miller Road, Greenville, SC 29607 Phone:800-349-3149 Fax:707-371-4886

Model BPHB2-15 Series Lifts

FOR REAR LOADERS WITH LOWER LIFT BAR DUMPING COMMERCIAL CONTAINERS



- . 5 Models Available
- Meets ANSI Z245 Type B Specifications
- Powered By The Dependable Smooth Acting Helical Rotary Actuator
- Splined Shafts To Eliminate Arm Movement And Wear
- . EZ Bolt On Kit Standard
- Heavy Duty Cast Iron Bushings For Long Life Cycle
- . 36" To 45" Mounting Heights Available
- . 21" Ground Clearance



BARKER PRODUCTS
1310 MILLER ROAD
GREENVILLE, SC
29607

DRAWN BY: R WYMAN

DATE: 1/12/2022

MATERIAL: NOTED

DO NOT SCALE
DRAWING
UNLESS OTHERWISE SPECIFIED
DIMENSIONS ARE IN INCHES
TOLERANCES:
FRACTIONAL ±1/32
ANGULAR: MACH ±1° BEND ±1°
TWO PLACE DECIMAL ±0.010
THREE PLACE DECIMAL ±0.005

HB2-1516 LIFT

DRAWING NO BUO8300 ENVELOPE

SCALE: 1:8 WEIGHT: 228,406 # SHEET 1 OF 1



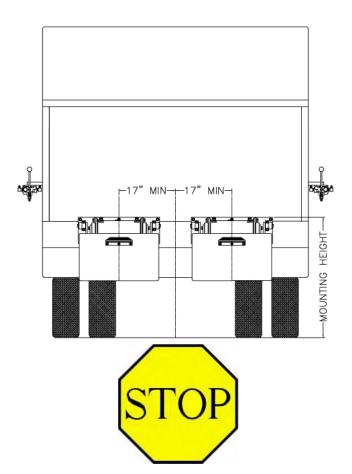
BP LIFTS

By Barker Products
1310 Miller Road, Greenville, SC 29607
Phone:800-349-3149—Fax:707-371-4886
WWW.BPLIFTS.NET



Lift Unit Installation

- 1. Truck must be empty, clean and parked on a level surface before installation is started.
- 2. Remove all bumpers and running boards that will interfere with the location of the lift units. Relocate lower mounted tail lights as needed.
- 3. Measure and mark the centerline of the truck hopper. The centerline of the unit or units should be a minimum of 17" from the hopper centerline.
- 4. Hand valves should be mounted on the side of the hopper at the most convenient height for the operator and clear of the packer controls.
- 5. The top of the unit mounting plate should be tack welded in place at the height recommended on the envelope dimension sheet of the unit. CAUTION: SEE NOTE BELOW PICTURE
- 6. All dimensions should be approved by the customer before final welding.
- 7. If the mounting plate extends more than 2" above the hopper, a brace should be added.



Mounting heights and locations are recommendations only. It is the responsibility of the installer to insure that the customer is satisfied with the height. Barker Products recommends that after the units are tacked in place, try the units with the can or cans the customer uses. The customer should approve your mount before final welding.



Barker Products

Phone:864-288-7384
Fax:864-297-1292

Lift Unit Specialist

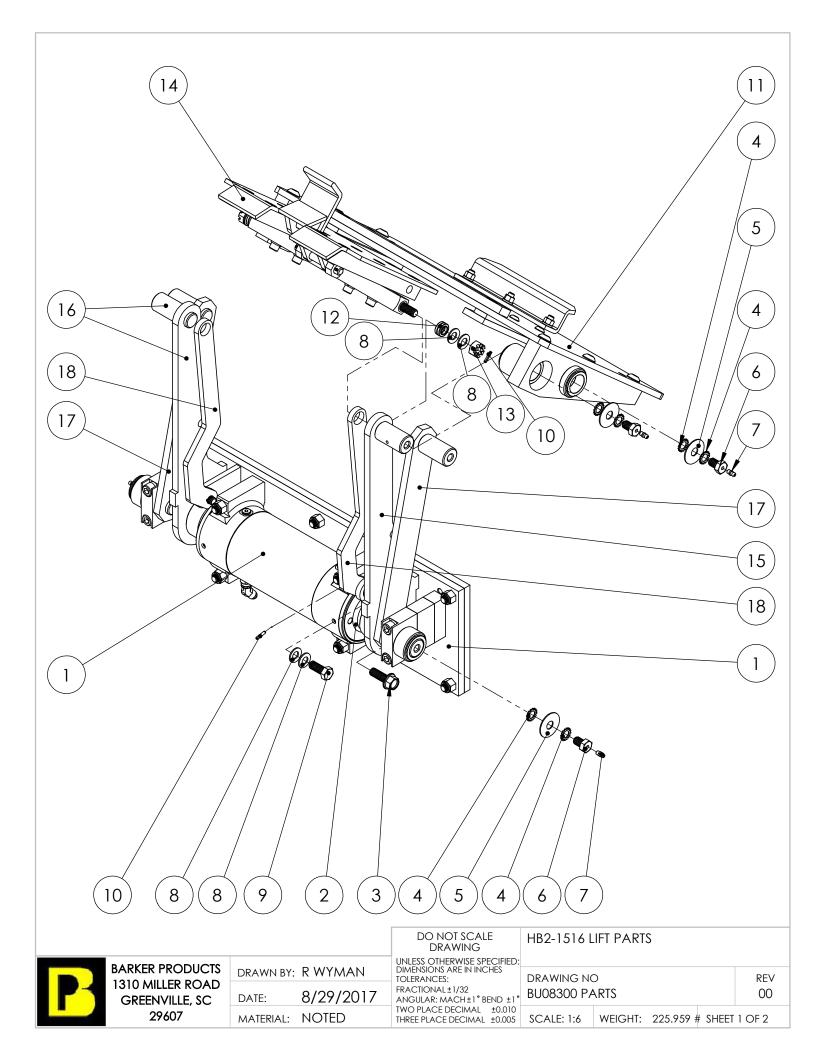
BPH SERIES LIFT UNIT WARRANTY

Barker Products warranties each new dump unit to be free of defects in material and workmanship under normal use and service for a period of 1 year or 2000 hours of operation, whichever comes first, from the date of delivery.

This warranty excludes any obligations by BARKER PRODUCTS for the cost of down time. BARKER PRODUCTS will not warranty any dump unit which has been subject to misuse, neglect, alteration, or damaged by an accident.

On any work not performed by BARKER PRODUCTS or it's representitive, the customer will be responsible for freight charges on all parts shipped under warranty. Parts will be invoiced at time of shipment. Defective parts must be returned to BARKER PRODUCTS within 30 days. If the part is determined to be defective the customer will be credited for the original invoice.

Customer warranty labor charges must be approved by BARKER PRODUCTS in advance. If not contacted for approval, BARKER PRODUCTS will not be liable for the warranty labor charge.



ITEM NO.	PART NUMBER	DESCRIPTION	EXPLODED PARTS/QTY.
1	BWA10010	MAINFRAME SUB ASSY	1
2	BW07001	O-RING GREASE SEAL	2
3	XAE081312	3/8-16 X 1 1/2 FLANGED HHCS	2
4	BW02150	1/2" STAR WASHER EXTERNAL	12
5	BW07115	BEARING CAP WASHER	6
6	BW07110	BEARING CAP BOLT	6
7	BW01110	GREASE FITTING - 1/4-28 SHORT	6
8	BW02100	1/2" BELLEVILLE SPRING WASHER	8
9	BW02140	1/2-13 X 1 1/4 LOCK BOLT	2
10	BW02125	5/32 X 3/4 SPRING PIN	4
11	BWA10026	LIFT PLATE SUB ASSY	1
12	BW99308	1/2" SPHERICAL BEARING	2
13	XDE081300	1/2-13 SLOTTED NUT	2
14	BWA09990	SLIDE SUB ASSY	1
15	BW11305	RIGHT LIFT ARM	1
16	BW11300	LEFT LIFT ARM	1
17	BW10420	GUIDE ARM	2
18	BW10520	SLIDE LINK	2



DRAWN BY: R WYMAN

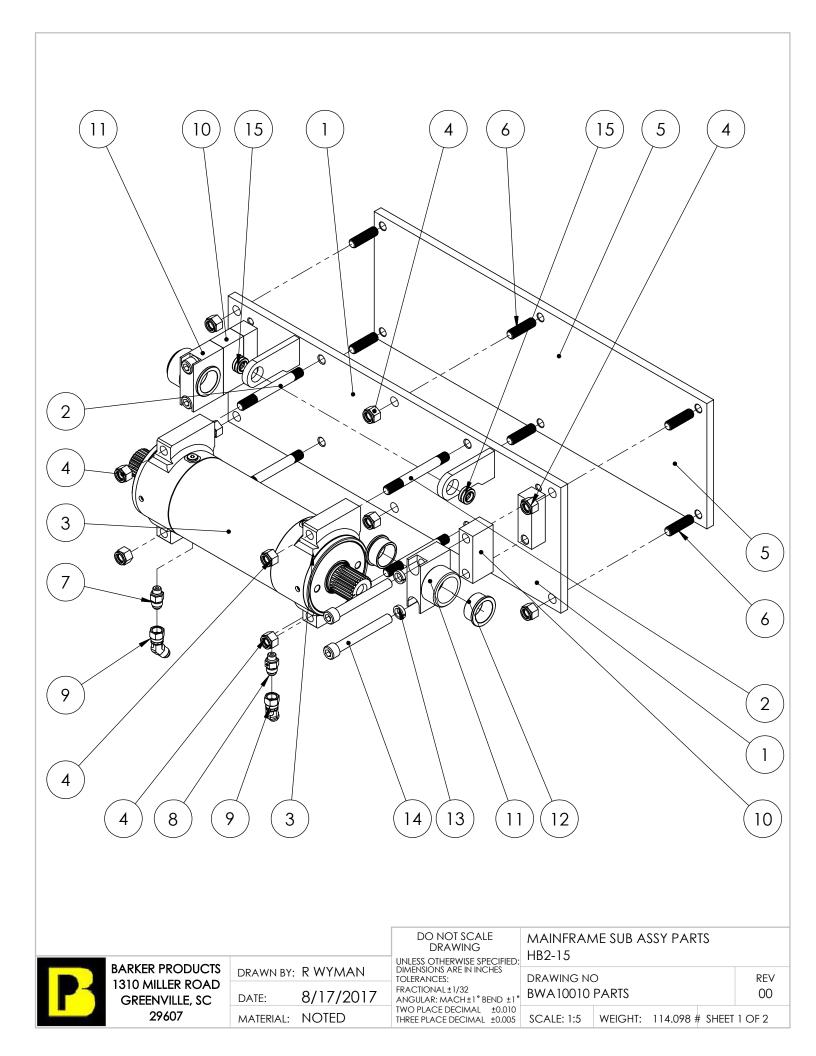
8/29/2017 DATE: MATERIAL: NOTED

DO NOT SCALE DRAWING UNLESS OTHERWISE SPECIFIED: DIMENSIONS ARE IN INCHES TOLERANCES: ANGULAR: MACH±1° BEND ±1° TWO PLACE DECIMAL ±0.010 THREE PLACE DECIMAL ±0.005 THREE PLACE DECIMAL ±0.005 SCALE: 1:1 WEIGHT

HB2-1516 LIFT PARTS

DRAWING NO REV 00

WEIGHT: 225.959 # SHEET 2 OF 2



ITEM NO.	PART NUMBER	DESCRIPTION	EXPLODED PARTS/QTY.
1	BW10010	MAINFRAME	1
2	BW07125	ACTUATOR MOUNT STUD	4
3	BW07000	15K ACTUATOR	1
4	XDC082000	1/2-20 NYLOK NUT	10
5	BW07030	MOUNT PLATE H	1
6	BW07140	PLATE STUD	6
7	BV00053	093 X 6T4S ORIFICE FITTING	1
8	BR03825	6400-06-04 M TUBE X M ORING	1
9	BR04842	6502-06-06 MJ-FJS 45 DEG	2
10	BZ09016	GUIDE ARM SPACER 1 1/2	2
11	BW10080	TOP BEARING	2
12	BW00934	CAST FLANGE BUSHING	4
13	XEC0806080	1/2" HC LOCK WASHER	4
14	XAB082032	1/2-20 X 4 SHCS	4
15	BW99308	1/2" SPHERICAL BEARING	2

GREENVILLE, SC 29607	D	BARKER PRODUCTS 1310 MILLER ROAD
		GREENVILLE, SC 29607

DRAWN BY: R WYMAN

8/17/2017 DATE: MATERIAL: NOTED

DO NOT SCALE DRAWING UNLESS OTHERWISE SPECIFIED:
DIMENSIONS ARE IN INCHES
TOLERANCES:
DRAWING FRACTIONAL±1/32
ANGULAR: MACH±1° BEND ±1°
TWO PLACE DECIMAL ±0.010
THREE PLACE DECIMAL ±0.005

SCALE: 1:1 WEIGH

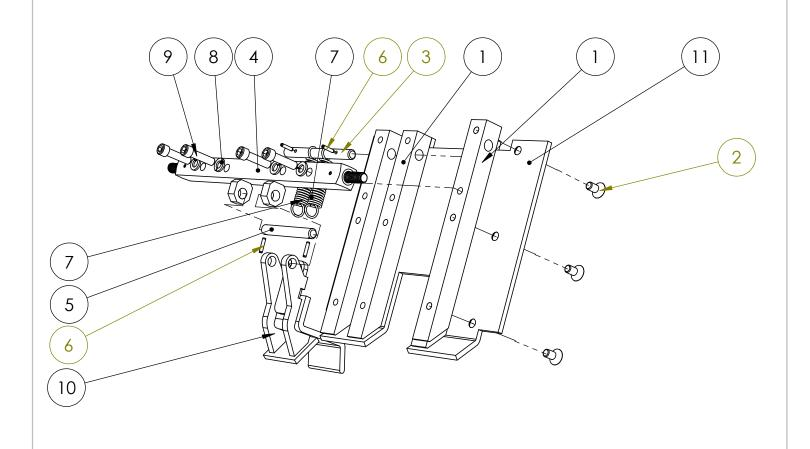
MAINFRAME SUB ASSY PARTS

DRAWING NO **REV** 00

WEIGHT: 114.098 # SHEET 2 OF 2

NO.	PAR ⁻	t number	2	DESCRIPTION	Ν	EXPLODED PARTS/QT	
	BW10026)		LIFT PLATE		1	
2	BW00800			SADDLE		1	
3	BW00934			CAST FLANGE BU	SHING	8	
1	BW10170			CAN SUPPOI	RT	1	
5	BW07330)		SLIDE SPACE	ER	2	
5	BW07320)		SLIDE CAP		2	
7	XAD0616	510		3/8-16 X 1 1/4 FI	HSCS	3	
8 XAD061612			3/8-16 X 1 1/2 FHSHCS		2		
9 XAC061608			3/8-16 X 1 BH	CS	4		
0	XAC0813	308		1/2-13 X 1 BH	CS	6	
1	XEB06100	00		3/8 LOCKWAS	HER	3	
2	XDA0616	500		3/8-16 HEX N	UT	3	
3	BW10030)		LEFT LP MOUI	NT	1	
4	BW10040)		RIGHT LP MOL	JNT	1	
\$50 \\ \lambda \tag{\frac{1}{2}}	100 P					6 5 14 3 3 10 10	
1310 MII GREEN	LLER ROAD IVILLE, SC	DRAWN BY: DATE:	8 R WYMAN 8/24/2017	DO NOT SCALE DRAWING UNLESS OTHERWISE SPECIFIED: DIMENSIONS ARE IN INCHES TOLERANCES: FRACTIONAL ±1/32 ANGULAR: MACH±1° BEND ±1° TWO PLACE DECIMAL ±0.010	DRAWING NO BWA 10026 PAR	TS	REV 00
	2 3 4 5 7 3 0 1 2 3 4 4 8 8 8 8 8 1310 Mili GREEN	BW10026 BW00800 BW00934 BW10170 BW07330 BW07320 XAD0616 XAC0616 XAC0616 XAC0616 XEB06100 XEB06100 XEB06100 XEB06100	BW10026 BW00800 BW00934 BW10170 BW07330 BW07320 XAD061610 XAD061612 XAC061608 XAC081308 XEB061000 XDA061600 BW10030 BW10030 BW10040 BARKER PRODUCTS BARKER PRODUCTS BARKER PRODUCTS CREENVILLE, SC DATE: DRAWN BY: DATE:	BW10026 BW00800 BW00934 BW10170 BW07330 BW07320 XAD061610 XAC061608 XAC061608 XAC061600 BW10030 BW10030 BW10040 BW10040 BRAKER PRODUCTS BISTO MILLER ROAD GREENVILLE, SC BARKER PRODUCTS BISTO MILLER ROAD GREENVILLE, SC BARKER PRODUCTS BISTO MILLER ROAD GREENVILLE, SC BARKER PRODUCTS BISTO MILLER ROAD DATE: 8/24/2017	BW10026 BW00800 SADDLE CAST FLANGE BU CAST FLANGE BU CAN SUPPO BW07320 SLIDE SPACE XAD061610 3/8-16 X 1 1/4 Fl XAD061612 XAC061608 XAC081308 1/2-13 X 1 BH XEB061000 3/8-16 HEX N XDA061600 3/8-16 HEX N RIGHT LP MOU RIGHT L	BW10026 BW00800 SADDLE CAST FLANGE BUSHING CAN SUPPORT SUIDE SPACER SUIDE CAP XAD061610 3/8-16 X 1 1/4 FHSCS XAC061608 XAC081308 1/2-13 X 1 BHCS XAC081000 XAC081308 1/2-13 X 1 BHCS XAD061600 3/8-16 K NUT XEB061000 3/8-16 HEX NUT LEFT LP MOUNT RIGHT LP MOUNT ABW10040 BW10040 RIGHT LP MOUNT BARKEER PRODUCTS BARKEER PRODUCTS BION NOT SCALE DRAWNING LEFT LP MOUNT ABBUTONALE WITH THE BALD LIFT PLATE ASS HB2-15 DRAWNING NO BWA10026 PAR BWA10026 PAR	BW10026

ITEM NO.	PART NUMBER	DESCRIPTION	EXPLODE VIEW/QTY.
1	BW10240	SLIDE SUPPORT	4
2	XAD061606	3/8-16 X 3/4 FHSCS	12
3	BW10110	SPRING SHAFT	1
3	BW10060	SLIDE DRIVE	1
5	BW10100	hook shaft	1
6	BW02125	5/32 X 3/4 SPRING PIN	4
7	BW10120	hook spring	2
8	XEB061000	3/8 LOCKWASHER	4
9	XAB061612	3/8-16 X 1 1/2 SHCS	4
10	BW10680	HOOK	1
11	BW10230	SLIDE PLATE	1



29607

DRAWN BY: R WYMAN

DATE: 8/24/2017

MATERIAL: NOTED

DO NOT SCALE
DRAWING
UNLESS OTHERWISE SPECIFIED:
DIMENSIONS ARE IN INCHES
TOLERANCES:
FRACTIONAL±1/32
ANGULAR: MACH±1° BEND ±1°
TWO PLACE DECIMAL ±0.010
THREE PLACE DECIMAL ±0.005

SCALE: 1:4

SLIDE PARTS	
15K UNITS	
DRAWING NO RI BWA09990 C	≣∨ 00

WEIGHT: 19.600 # SHEET 1 OF 1